



11.5 ACRE MIXED-USE DOWNTOWN WATERFRONT COMMUNITY



25 STOREY
CLASS "AAA" OFFICE
BUILDING TARGETING
LEED PLATINUM
CERTIFICATION



4,600 residential units, with 5 condo towers on-site



200,000 SF OF RETAIL SPACE



2.5 ACRE PUBLIC PARK



FUTURE LRT STOP



PATH EXTENSION
WILL CONNECT
SUGAR WHARF WITH
TORONTO'S FINANCIAL
DISTRICT







RICHARDSON Wealth



Scotiabank





25,000 SF RETAIL **250,000 SF** OFFICE HQ

115,000 SF OFFICE

90,000 SF OFFICE

65,000 SF OFFICE

4,600 SF RETAIL

42,000 SF RETAIL

30,000 SF RETAIL



RETAIL OPPORTUNITIES

LEVEL 1

RESTAURANT/RETAIL 8,519 SF (DEMISING OPTIONS AVAILABLE)

QSR/RETAIL 3,300 SF (DEMISING OPTIONS AVAILABLE)

CAFE 700 SF

SECURED TENANTS:

LCBO 25,000 SF

SCOTIABANK 4,600 SF

LEVEL 2

RETAIL 7,000 SF

SECURED TENANTS:

CONFIDENTIAL GYM 42,000 SF **FARM BOY** 30,000 SF

NET RENT CONTACT LISTING AGENTS

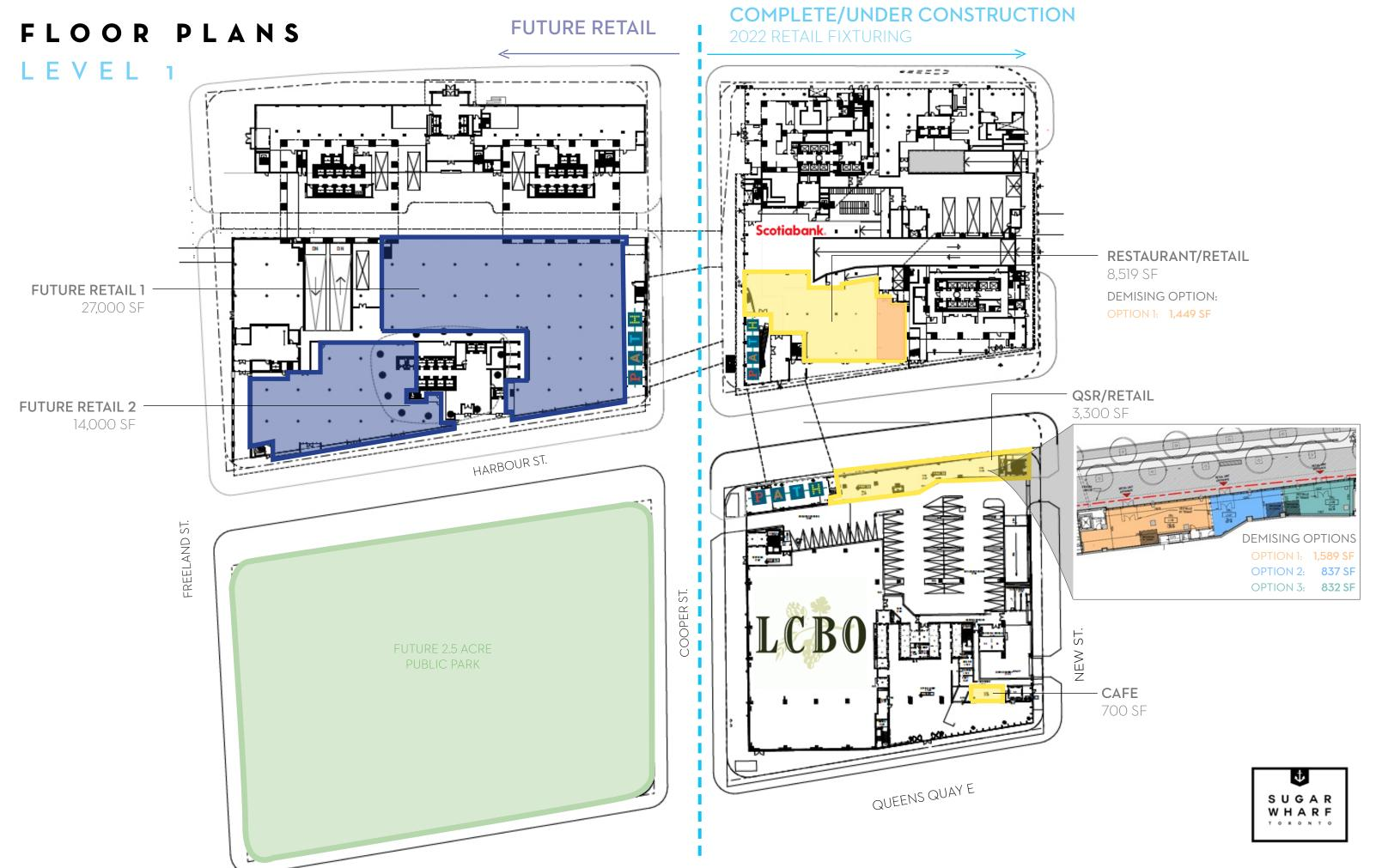
T.M.I. (2022) \$20.00 PSF (ESTIMATE)

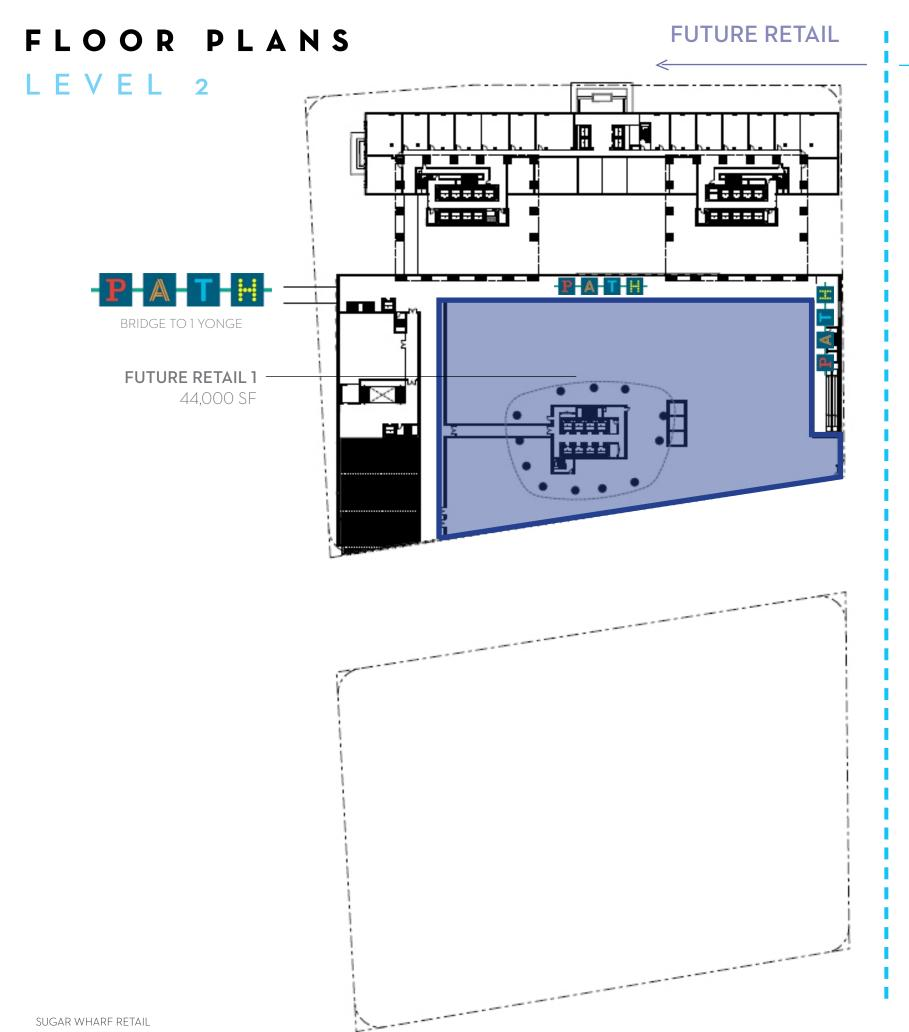
AVAILABLE IMMEDIATELY



SUGAR WHARF RETAIL

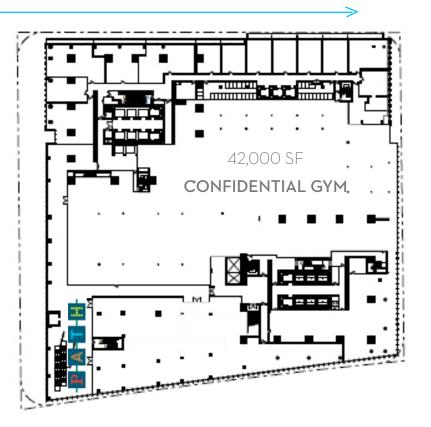
SAVILLS INC., BROKERAGE

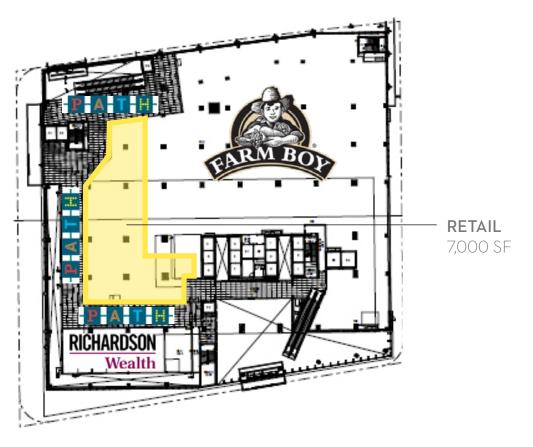




COMPLETE/UNDER CONSTRUCTION

2022 RETAIL FIXTURING

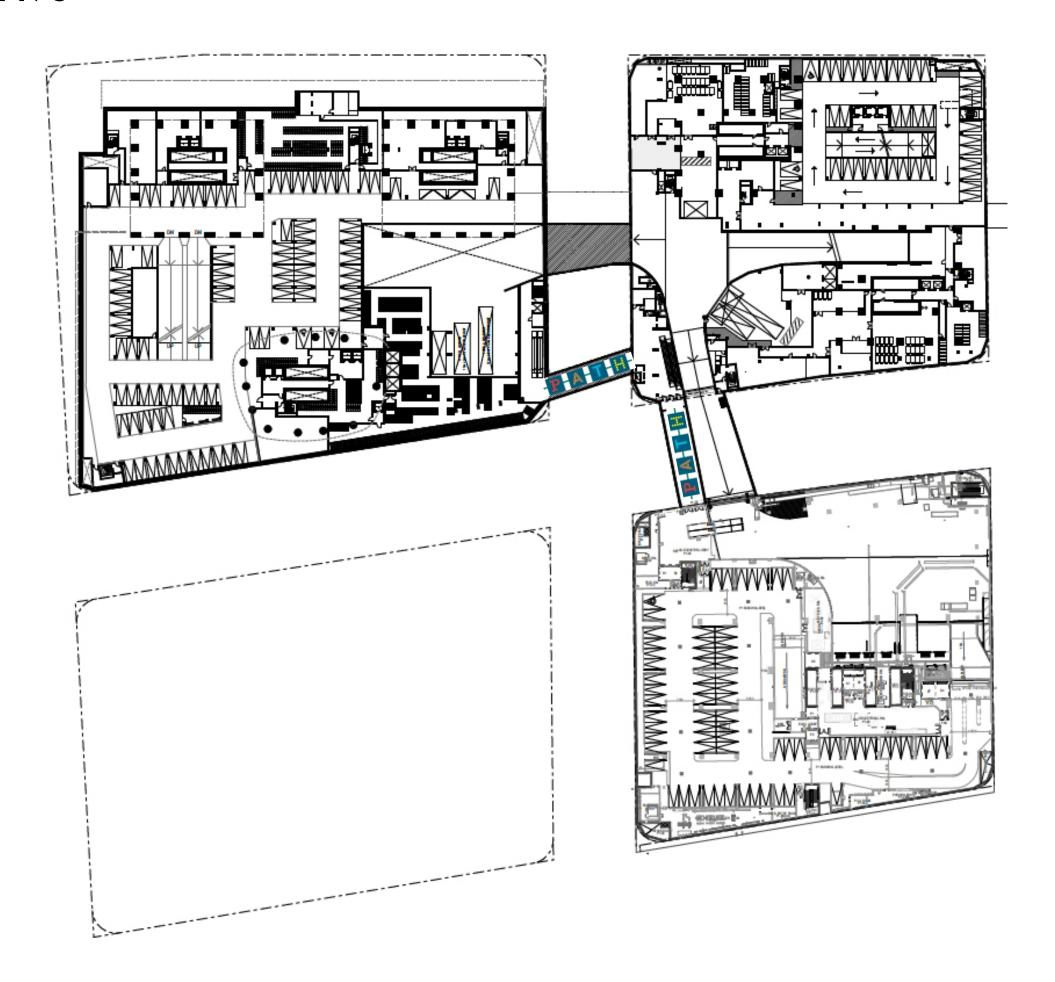







FLOOR PLANS

LEVEL P1















AREA HIGHLIGHTS

NOTABLE DEVELOPMENTS

- 1 JACK LAYTON FERRY TERMINAL
- SCOTIABANK ARENA
- UNION STATION
- ST LAWRENCE MARKET
- LOBLAWS

SUBWAY

- - FUTURE LRT LINE

MARTIN GOODMAN MULTI-USE TRAIL

6 REDPATH SUGAR

UNION STATION

- SUGAR BEACH
- CORUS QUAY
- GEORGE BROWN COLLEGE
- SHERBOURNE COMMON PARK

13

- 11 CIBC SQUARE
- 12 PIER 27 TOWER
- 13 PINNACLE ONE YONGE
- 14 DANIELS WATERFRONT

LAKESHORE BOULEVARD

15 MENKES WIC

- 16 QUAY HOUSE
- 17 LAKESIDE RESIDENCES
- 18 MONDE
- 19 AQUALINA
- 20 T3 BAYSIDE

- 21 AQUAVISTA
- 22 AQUABELLA
- 23 AQUALUNA
- 24 QUAYSIDE
- COMPLETE PROJECTS

21

UNDER CONSTRUCTION/PRE-CONSTRUCTION

EAST **BAYFRONT**





39,873 + 40,000 TOTAL POPULATION + FUTURE ADDED POPULATION



40,000JOBS ADDED TO EAST BAYFRONT



1,800 STUDENTS/YR (GEORGE BROWN WATERFRONT CAMPUS)



35 AVG. AGE



138,561 DAYTIME POPULATION



\$144,014 AVG. HOUSEHOLD INCOME



14,000+ NEW CONDO UNITS

1 KM RADIUS FROM SUGAR WHARF SOURCE: ESRI DEMOGRAPHICS 2021



* Sales Representative
This disclaimer shall apply to Savills Inc., Brokerage. The information set out herein (the "Information or the recipient's reliance upon the Information. Savills does not accept or assume any responsibility or liability, direct or consequential, for the Information or the recipient's reliance upon the Information. The recipient of the Information should take such steps as the recipient from Savills.